Cesar Chavez High School Career Technical Education Pathways

- o Performing Arts
- o Education
- o Residential Construction
- o Entrepreneurship/Self-Employment
- o PLTW Engineering
- o Food Services and Hospitality
- o Patient Care
- Fashion Design and Merchandising
- Multimedia/Video Production



Est. 2003







Performing Arts





Pathway Classes:

Beginning Band



Varsity Band Percussion

Norteno or Contemporary Music



Performing Arts





HIGH SCHOOL

Occupation	Median Annual Pay	Years of Post-High School Education	Job Outlook
Professional Musician	\$85,000	High School	Increase 5%
Actor/Actress	\$50 , 000	High School	Increase 10%
Entertainer/Singer	\$ 46 , 500	High School	Increase 3%
th th C			



Education Pathway





Pathway Classes:

Education Theory



Education Practice





Education Pathway







Occupation	Median Annual Pay	Years of Post-High School Education	Job Outlook
Teacher Aide	\$23,640	Some college, no degree	Increase 9%
Primary School Teacher	\$53,090	Bachelor's Degree	Increase 12%
Secondary Teacher	\$55,050	Bachelor's Degree	Increase 6%
School Counselor	\$53,610	Master's Degree	Increase 12%
School Administrator	\$87,760	Master's Degree	Increase 6%
th the state of th			



Residential Construction Pathway





Pathway Classes:



Building Skills I



Building Skills II







Residential Construction Pathway







Occupation	Median Annual Pay	Years of Post-High School Education	Job Outlook
Plumber	\$49,140	High School	Increase 21%
Electrician	\$49,840	High School	Increase 20%
Building Inspector	\$53,450	High School	Increase 12%
Carpenter	\$39,940	High School	Increase 24%



Entrepreneurship/Self-Employment



Pathway Classes:


Tech Lit















Entrepreneurship/Self-Employment





Occupation	Median Annual Pay	Years of Post-High School Education	Job Outlook
Business Owner			
Insurance Broker	\$48 , 150	High School	Increase 10%
Event Planner	\$48,810	Bachelor's Degree	Increase 33%
Travel Agent	\$34,600	High School	Increase -12%



PLTW – Engineering

Pathway Classes:

Introduction **Engineering** Design



Principles of Engineering



Civil **Engineering**

Vex Robotics Competitions and Chevron Design Challenge













What is Engineering?












PLTW – Engineering







Occupation	Median Annual Pay	Years of Post-High School Education	Job Outlook
Mechanical Engineer	\$84,190	Bachelor's Degree	Increase 5%
Civil Engineer	\$83,540	Bachelor's Degree	Increase 8%
Electrical Engineer	\$96,270	Bachelor's Degree	Increase o%
Biomedical Engineer	\$85,620	Bachelor's Degree	Increase 23%



Food Service & Hospitality







Pathway Classes:







Food/Nutrition







Food Service & Hospitality







Occupation	Median Annual Pay	Years of Post-High School Education	Job Outlook
Food Expeditor	\$40,630	High School	
Executive Chef	\$42,480	High School	Increase 5%
Restaurant Manager	\$47,960	High School	Increase 2%
Cooks	\$20 , 550	High School	Increase 10%
Bakers	\$23,140	High School	Increase 6%

9th - 12th Grade



Patient Care

Pathway Classes:

Introduction to Health Careers



Medical Terminology



Sports Medicine, Medical Assistant, or Nursing







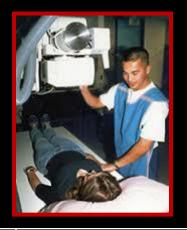




Patient Care









Occupation	Median Annual Pay	Years of Post-High School Education	Job Outlook
Nurse Anesthetist	\$96,460	Master's Degree	Increase 31%
Respiratory Therapist	\$55, 870	Associate's Degree	Increase 19%
Radiologic Technician	\$55,910	Associate's Degree	Increase 21%
Dental Hygienist	\$70,210	Associate's Degree	Increase 33%



Fashion Design & Merchandising

Pathway Classes:

Apparel



Fashion Design









Fashion Design & Merchandising







Occupation	Median Annual Pay	Years of Post-High School Education	Job Outlook
Fashion Designer	\$63,670	Bachelor's Degree	Increase 3%
Patternmakers	\$49,040	Some college	Increase 6.4%
Shoe Designer	\$63,760	Bachelor's Degree	Decrease 3%
Merchandising	\$90,000	Bachelor's Degree	Increase 9%



Multimedia/Video Production





Pathway Classes:

Multimedia



Video Production









Multimedia/Video Production





Occupation	Median Annual Pay	Years of Post-High School Education	Job Outlook
Event Planner	\$ 46,840	Bachelor's Degree	Increase 10%
Talent Management	\$95,810	Bachelor's Degree	Increase 4%
Producer/Director	\$68,440	Bachelor's Degree	Increase 9%
Broadcast Technician	\$44,050	Bachelor's Degree	Increase 4%
oth_12th Crade			

